

Jenkinson

The Beach Walmer Asking Price £239,950

LH+ShareFH

Energy Performance Rating = C

Second Floor Flat Seafront Location


Jenkinson Estates are pleased to bring to the market this second floor apartment situated in the popular conservation area of The Beach, Walmer. The property is accessed via the rear of Beach Court and offers spacious accommodation throughout that makes this apartment a genuine alternative to a house. The property comprises of an inner hallway which leads to all the accommodation including the spacious living room which overlooks Archery Square , a kitchen, a shower room and two double bedrooms. The property comes to the market with no onward chain complications and really must be viewed to be appreciated. Externally there are communal gardens, one being a courtyard to the rear, the other being an enclosed area situated on Walmer's Green opposite Beach Court. All viewings are strictly by appointment via the Sole Agent Jenkinson Estates.

Council Tax Band B Share of Freehold 144 Years Remaining on Lease Service Charge - £2,138p/a

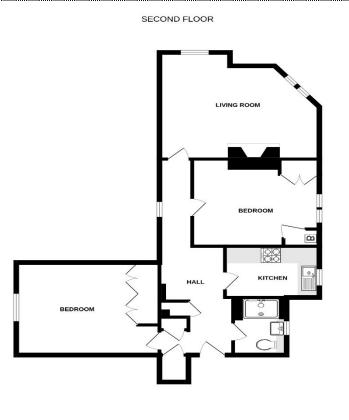
Offering Two Bedrooms No Onward Chain Complications

Communal Gardens

Beautifully Presented







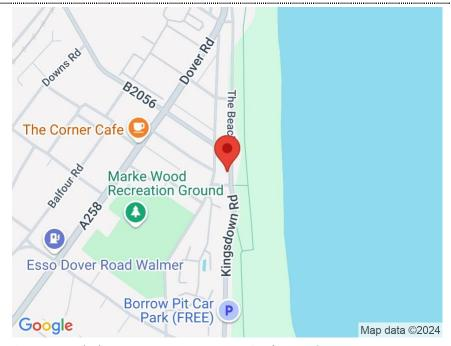
White every attempt has been made to ensure the accuracy of the footplant contained here, measurement of doors, includents, nooms and any optime terms are apported and any entrol on any entrol on any entrol on the sector. This plants is for illustrative purportex of yand should be used as such by any prospective purchase. The services, postern and supplicit short have not been instelled and no guarant as to the brown and the grade. Made with Metropas C2024

Jenkinson Estates 4 West Street, Deal, Kent, CT14 6AE

01304 373 984 info@jenkinsonestates.co.uk

www.jenkinsonestates.co.uk

Important Notice - These particulars have been prepared in good faith and they are not intended to constitute part of an offer or contract. We have not performed a structural survey on this property and the services, appliances and specific fittings have not been tested. All photographs, measurements, floor plans and distances referred to are given as a guide and should not be relied upon.



Accommodation

Entrance

Hallway

Sitting Room 17'5" x 13'11" (5.31m x 4.24m)

Kitchen 4.06m x 3.32m (13'4" x 10'11") Bedroom One 15'1" x 11'10" (4.60m x 3.61m)

Bedroom Two 13'3" x 10'10" (4.04m x 3.30m)

Shower Room

Communal Gardens

