

The Marina Deal Asking Price £400,000

TOU

## Freehold

## Energy Performance Rating = TBC

## Charming Terrace Home Stunning Sea Views

Jenkinson Estates are pleased to bring to the marketplace this charming property, which was formerly a coastguard cottage, situated in the popular and prestigious seafront location of The Marina, Deal. The property, which comes to the market with no onward chain complications, really must be viewed to be appreciated and offers stunning sea views. The property has been reconfigured from its original design to take advantage of the views from the living accommodation, which is now located on the first floor. This area is open plan and includes the living / dining space. The kitchen area completes this level. The ground floor, which offers a spacious entrance hallway, leads to the two bedrooms. The master bedroom has the additional benefit of a door located in the bay that opens directly onto the garden. The accommodation is completed with the family bathroom. The property also has the added bonus of a garage, that opens onto Sandown Road via an electric roller door, and includes a W.C. Externally the property has ample outside space in the form a garden that is approaching 150ft in length. All viewings are strictly by appointment via the Sole Agent Jenkinson Estates.

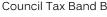
Offering Two Bedrooms Front and Rear Gardens Garage to Rear

No Onward Chain Complications

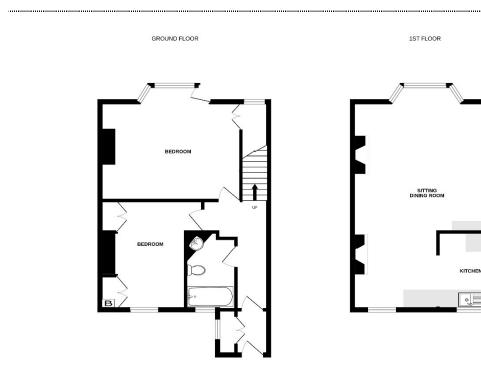








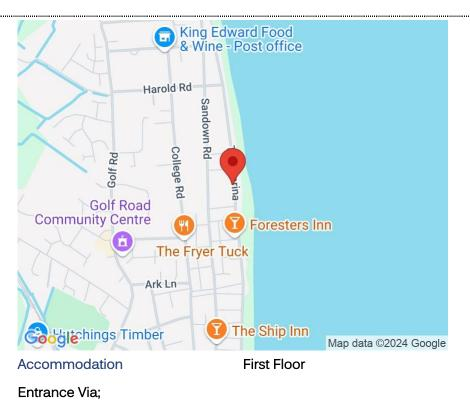




Jenkinson Estates 4 West Street, Deal, Kent, CT14 6AE

01304 373 984 info@jenkinsonestates.co.uk www.jenkinsonestates.co.uk

Important Notice - These particulars have been prepared in good faith and they are not intended to constitute part of an offer or contract. We have not performed a structural survey on this property and the services, appliances and specific fittings have not been tested. All photographs, measurements, floor plans and distances referred to are given as a guide and should not be relied upon.



Porch Hallway

**Bedroom One** 

**Bedroom Two** 

**Family Bathroom** 

14'4" x 13'6" (4.37m x 4.11m)

11'6" x 6'1" (3.51m x 1.85m)

7'4" x 4'5" (2.24m x 1.35m)

**Open Plan Living / Dining Room** 22'2" x 16'9" (6.76m x 5.11m)

Kitchen 7'3" x 6'9" (2.21m x 2.06m)

Garage 19'5" x 15'8" (5.92m x 4.78m)

W.C. 5'4" x 3'4" (1.63m x 1.02m)

Front and Rear Gardens

